# AXIAL FLOW FAN DIRECT DRIVEN



### Series TDA

#### Construction

Double flanged casing is produced in mild steel or galvanised steel, available in short and long cased. The impeller having manually adjustable pitch blades is made of PPG, PAG or Aluminium.

#### Finish

Painting or galvanised after manufacture are normal finishes on all parts.

#### **Operating Temperature**

-20℃ to +55℃

#### Motors

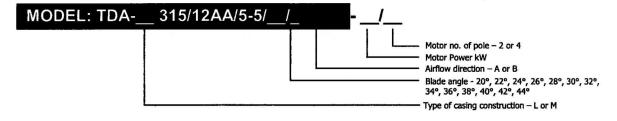
Totally enclosed Class 'F' motor, to a min. IP54 protection are fitted as standard. Standard motor up to 2.2kW are usually supplied on DOL starting, motor 3.0kW and above are star/ delta starting.

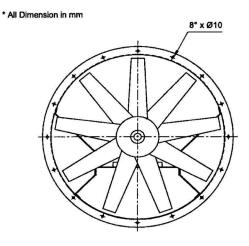
#### **Airflow Direction**

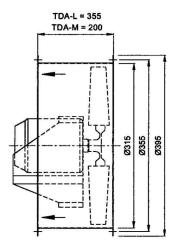
Air flowing from impeller to motor (B) is fitted as standard. Air flowing from motor to impeller (A) can be supplied on request.



Gruger Vensilation Industries Asia Co., Ltd certifies that the TDA 315 shown herein s licensed to bear the AMCA Seel. The ratings shown are based on tests and procedures performed in accordance with AMCA publication 211 and comply with he requirements of the AMCA Certified Ratings Program.

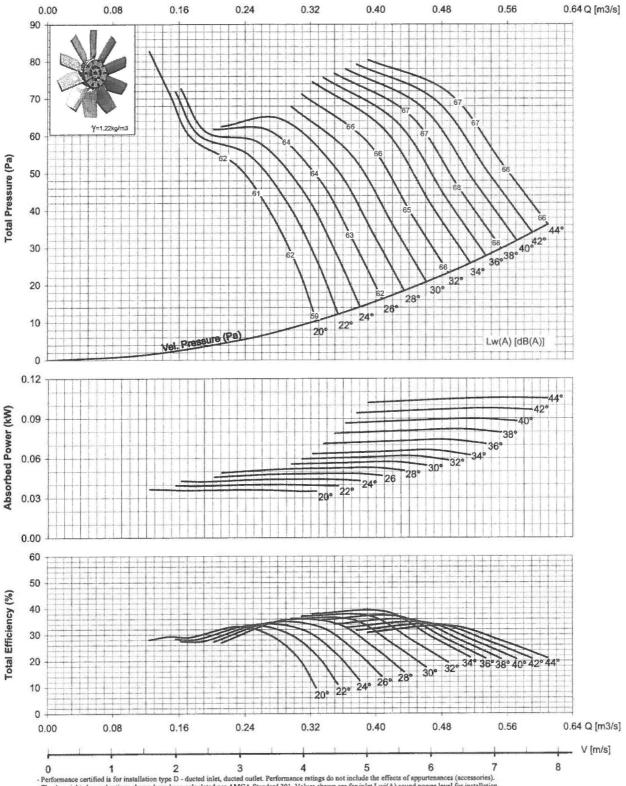






LEA315.E1 January 2018 Edition 2 Printed on January 2018 TDA 315/ 12AA/ 5-5/ \_ \_ / \_ 1450rpm - 50Hz

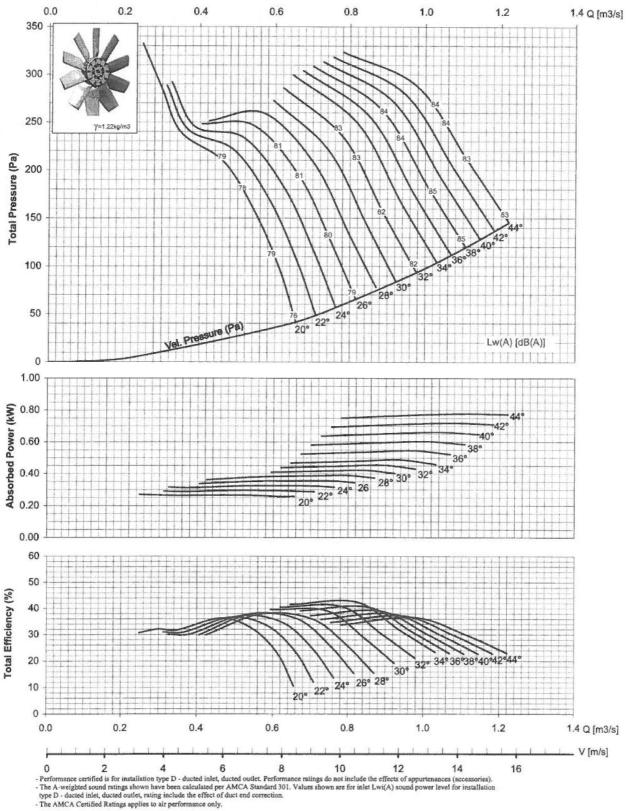




Performance certified is for installation type D - ducted inlet, ducted outlet. Performance ratings do not include the effects of appurtenances (accessories).
The A-weighted sound ratings shown have been calculated per AMCA Standard 301. Values shown are for inlet Lwi(A) sound power level for installation type D - ducted inlet, ducted outlet, rating include the effect of duct end correction.
The AMCA Certified Ratings applies to air performance only.

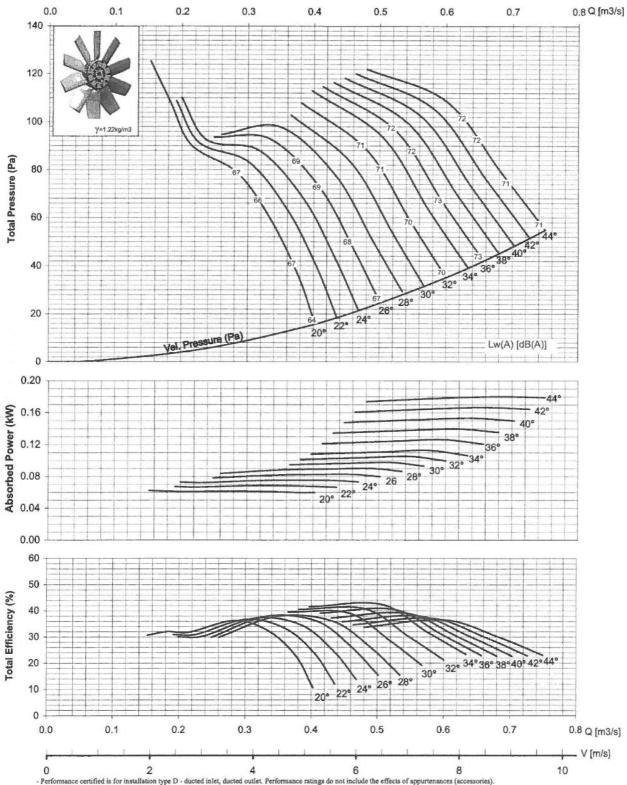
# TDA 315/ 12AA/ 5-5/ \_ \_ / \_ 2850rpm - 50Hz





# TDA 315/ 12AA/ 5-5/ \_ \_ / \_ 1750rpm - 60Hz





Performance certified is for installation type D - ducted inlet, ducted outlet. Performance ratings do not include the effects of appurtenances (accessories).
The A-weighted sound ratings shown have been calculated per AMCA Standard 301. Values shown are for inlet Lwi(A) sound power level for installation type D - ducted outlet, rating include the effect of duct end correction.
The AMCA Certified Ratings applies to air performance only.

TDA 315/ 12AA/ 5-5/ \_ \_ / \_ 3450rpm - 60Hz



