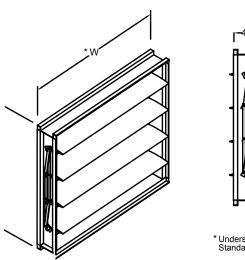
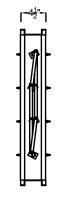


Model CD-200-AF-HD & CD-201-AF-HD Damper





Undersized 1/4" Standard

Suggested Specifications

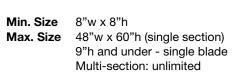
Furnish and install at location shown on drawing, or in accordance with schedules, dampers meeting the following specifications: Rectangular damper shall have double thick, galvanized steel (equivalent to 14 gauge) blades with galvanized steel frame. Damper to meet the low pressure drop and low leakage equal to Metropolitan Air Technology's model CD-200-AF-HD, CD-201-AF-HD.

Standard Construction

- Frame: 16 ga. formed galvanized Steel
- Blade: 6" wide galvanized steel airfoil (double skin construction of 14 ga equivalent thickness)
- Extended Shaft: 1/2" diameter
- Bearing: Nylon
- · Linkage: Concealed in frame
- · Axles: Zinc plated
- Blade Seals: PVC (175° F)
- Jamb Seals: Stainless steel (compression)



- Hand quadrant
- Chain operated
- Factory Installed Pneumatic or Electric Actuators
- Position switch
- · Stand Off Bracket, 2"
- · Side plate (end flange)
- Stainless steel bearings
- Face and By-pass damper
- Single Flange
- Double Flange
 - Bolt Holes in Flange
- 6-1/2" deep frame
- 304 stainless steel construction
- 304L stainless steel construction*
- 316 stainless steel construction*
- 316L stainless steel construction*
- 12ga. construction
- 10ga. construction
- Heresite coated (air dry)
- Epoxy coated (powder coated @ 415°)
- Insulated (Foam Filled Blades) (*304 stainless steel linkage)








Model CD-200-AF-HD (opposed) & CD-201-AF-HD (parallel)

Represented by:

6235 South Oak Park Avenue Chicago, IL 60638 USA Toll free: 800.585.7686 +1.708.552.4040 Fax: +1.708.594.0396 www.metairtech.com

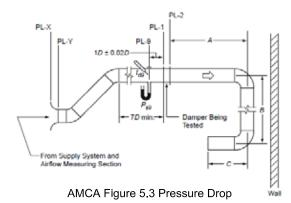


Model CD-200-AF-HD & CD-201-AF-HD Damper Performance Data



CD-200-AF-HD, 201-AF-HD sizes: 12" x 12", 24" x 24", 48" x 12", 12" x 48", 36" x 36" (305 x 305mm, 610 x 610mm, 1219 x 305mm, 305 x 1219mm, 914 x 914mm) Data corrected to standard air density

Pressure drop test per AMCA Standard 500-D, Figure 5.3.







Metropolitan Air Technology certifies that the CD-200-AF-HD & 201-AF-HD is licensed to bear the AMCA Seal. The ratings shown are based on tests and procedures performed in accordance with AMCA Publication 511 and comply with the requirements of the AMCA Certified Ratings Program. The AMCA Certified Rating Seal applies to Air Performance and Air Leakage ratings.

12x"48" Pressure Drop					
Face Ve	Face Velocity Pressure Drop				
fpm	(m/s)	inches w.g.	(Pa)		
592	3.02	0.01	2		
793	4.04	0.02	5		
1191	6.07	0.04	10		
1591	8.11	0.08	20		
2002	10.21	0.12	30		

Pressure drop test per AMCA Standard 500-D, Figure 5.3.

12"x12" Pressure Drop				
Face Velocity Pressure Drop				
fpm	(m/s)	inches w.g. (Pa		
587	2.99	0.02	4	
801	4.09	0.03	8	
1208	6.16	0.08	21	
1608	8.20	0.14	34	
2023	10.32	0.22	55	

Pressure drop test per AMCA Standard 500-D, Figure 5.3.

24"x24" Pressure Drop					
Face Ve	Face Velocity Pressure Drop				
fpm	(m/s)	inches w.g. (Pa			
599	3.05	0.009	2		
796	4.06	0.02	5		
1196	6.10	0.04	10		
1596	8.14	0.07	18		
1998	10.19	0.11	28		

Pressure drop test per AMCA Standard 500-D, Figure 5.3.

36"x36" Pressure Drop					
Face Ve	Face Velocity Pressure Drop				
fpm	(m/s)	inches w.g.	(Pa)		
598	3.05	1			
797	4.06	0.01	2		
1195	1195 6.09 0.02 5				
1596	1596 8.14 0.04 10				
2005	2005 10.23 0.06 16				

Pressure drop test per AMCA Standard 500-D, Figure 5.3.

48"x12" Pressure Drop					
Face Ve	Face Velocity Pressure Drop				
fpm	(m/s)	inches w.g. (Pa			
592	3.02	0.008	2		
796	4.06	0.02	4		
1191	6.07	0.04	10		
1592	8.12	0.07	18		
2001	10.21	0.11	28		

Pressure drop test per AMCA Standard 500-D, Figure 5.3.

6235 South Oak Park Avenue Chicago, IL 60638 USA Toll free: 800.585.7686 +1.708.552.4040

Fax: +1.708.594.0396 www.metairtech.com

Represented by:

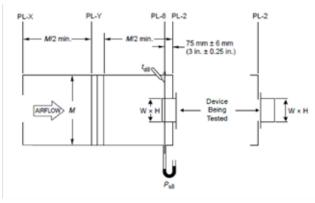
Model CD-200-AF-HD & CD-201-AF-HD Damper Performance Data

AMCA Standards

	Leakage, ft 3/min /ft 2			
	Require	Required Rating Extended Ranges (or		
Pressure Class	1"	4"	8"	12"
1A	3	n/a	n/a	n/a
1	4	8	11	14
2	10	20	28	35
3	40	80	112	140

All data corrected to represent standard air at a density of 0.075 lbs/ft $^{\rm 3}$

Air leakage is based on operation between 50° F to 104° F. All data corrected to represent air density of 0.075 lbs/ft³. Tested per AMCA Standard 500-D (leakage), figure 5.4 Alternate.



AMCA Standard 500-D (leakage), figure 5.4 Alternate.

Leakage Performance

Imperial Units (Forward Flow)

W	Damper /idth X Height	1 in. w.g. Class	4 in. w.g. Class	8 in. wg Class	*Torque (per sq. ft.)
	12" X 48"	Class 1	Class 1	Class 2	27.5 lbs-in
	36" X 36"	Class 1A	Class 1	Class 1	10 lbs-in
	48" X 36"	Class 1A	Class 1	Class 2	9 lbs-in

Imperial Units (Reverse Flow)

Damper Width X Height	1 in. w.g. Class	4 in. w.g. Class	8 in. wg Class	*Torque (per sq. ft.)
12" X 48"	Class 1	Class 1	Class 1	27.5 lbs-in
36" X 36"	Class 1A	Class 1	Class 2	10 lbs-in
48" X 36"	Class 1A	Class 1	Class 2	9 lbs-in

*Torque applied to hold damper in closed position

Air leakage is based on operation between 50° F to 104° F. All data corrected to represent air density of 0.075 lbs/ft 3 .

Standard International Units (Forward Flow)

Damper Width X Height (mm)	250 Pa Class	1 KPa Class	2 KPa Class	*Torque (per sq. m.)
305 X 1220	Class 1	Class 1	Class 2	33.58 N-m
915 X 915	Class 1A	Class 1	Class 1	12.15 N-m
1220 X 915	Class 1A	Class 1	Class 2	10.94 N-m

Standard International Units (Reverse Flow)

Damper				*Torque
Width X Height (mm)	250 Pa Class	1 KPa Class	2 KPa Class	(per sq. m.)
305 X 1220	Class 1	Class 1	Class 1	33.58 N-m
915 X 915	Class 1A	Class 1	Class 2	12.15 N-m
1220 X 915	Class 1A	Class 1	Class 2	10.94 N-m

^{*}Torque applied to hold damper in closed position

Air leakage is based on operation operation between 10° C to 40° C. All data corrected to represent air density of 1.201 kg/m³.



Represented by:

6235 South Oak Park Avenue Chicago, IL 60638 USA Toll free: 800.585.7686 +1.708.552.4040

Fax: +1.708.594.0396 www.metairtech.com