Severe Weather Louver • 6" Deep • Drainable Blades • Stationary • Extruded Aluminum

Page 1

Standard Construction and Materials

FRAME: .125" thick (nominal) extruded aluminum, 6063-T52/T6 alloy.

Welded construction.

BLADE: .081" thick (nominal) extruded aluminum, 6063-T52/T6 alloy,

mechanical fastening construction. Blades approximately 4" on centers.

LOUVER FACE: Full width sill with head and blades contained within jambs.

SCREEN: (When indicated, in a removable frame.)

½" flattened aluminum (.051" thick),

-or- ½" sq. mesh, intermediate double-crimped aluminum wire,

.063" dia.,

-or- 18/16 mesh, .011" dia. aluminum wire, insect screen.

FINISH: Mill

Options

Finish - Baked Enamel, Kynar, Anodize

Extended Sill Flashing - available with Mill, Painted, or Anodized finishes.

Notes

- 1. ½" nominal deduction will be made to the opening size given.
- 2. Panels over 48" wide will have a 2" x 2" x 1/4" vertical interior blade support angle at approximate center of panels.
- 3. Approximate shipping weight is 6.0 lbs./sq.ft.

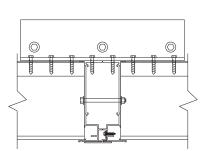
Louver Sizes

Min Panel	Max Single Panel				
12"W x 12"H	96"W x 96"H				

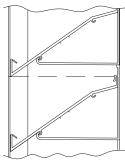
Windload requirements may limit panel sizes.

This louver has been tested to AMCA Standard 540 for Wind Borne Debris Impact Resistance.

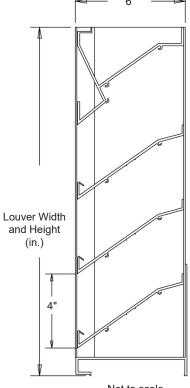
See Page 2 for seal and listing information.



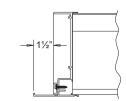
Standard Vertical Mullion



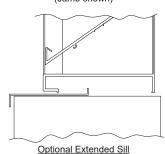
Standard Horizontal Mullion



Not to scale.



Optional Flange Frame (Jamb shown)



ltem #	<u>Oty</u>	Width	Height	Width	Height	NA II:	Туре	Location		000
		<u>Openi</u>	ng Size	Louv	<u>er Size</u>	<u>Mullion</u>	<u>Screens</u>			<u>Union Mad</u>
Arch. / Eng.:					EDR:		ECN:	<u>Job:</u>		
<u>Contractor:</u>										
<u>P</u>	roject:					<u>Date:</u>		<u>DWN:</u>	<u>DWG:</u>	

In the interest of product development, Cesco Products reserves the right to make changes without notice.



450 Riverside Dr • Wyalusing PA, 18853 Phone: 570-746-1888 • Fax: 570-746-9286 www.cescoproducts.com Severe Weather Louver • 6" Deep • Drainable Blades • Stationary • Extruded Aluminum

Page 2

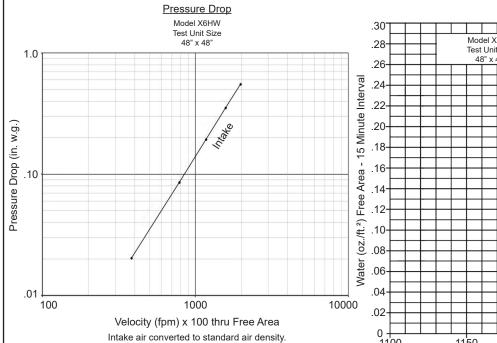
Performance Data

Pressure Drop: .14 in. w.g. at 1000 fpm (intake)

Free Area: 9.24 sq.ft. (0.858 sq.m.) = 58% for 48"W x 48"H sample.

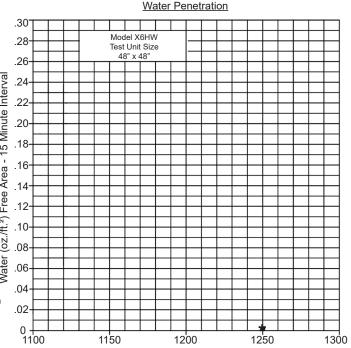
Beginning Point of Water Penetration: Above 1250 fpm (11,550 cfm)

Ratings do not include effects of a screen.



Tested to AMCA Standard 500-L, Figure 5.5.

* AMCA Standard 500 limits testing of Water Penetration to either a maximum velocity of 1250 FPM or 2.5 ounces of water per square foot of louver Free Area.



Velocity (fpm) thru Free Area

* The Beginning Point of Water Penetration is above 1250 FPM
through the Face Free Area of the louver.

Free Area (sq.ft.)

		Width in. (mm)										
		12" (305)	24" (610)	36" (914)	48" (1219)	60" (1524)	72" (1829)	84" (2134)	96" (2438)			
Height in. (mm)	12" (305)	0.18 (0.016)	0.43 (0.039)	0.69 (0.064)	0.94 (0.087)	1.16 (0.107)	1.42 (0.131)	1.67 (0.155)	1.93 (0.179)			
	24" (610)	0.69 (0.064)	1.70 (0.157)	2.70 (0.250)	3.71 (0.344)	4.59 (0.426)	5.59 (0.519)	6.60 (0.613)	7.60 (0.706)			
	36" (914)	1.21 (0.112)	2.96 (0.274)	4.72 (0.438)	6.47 (0.601)	8.01 (0.744)	9.76 (0.906)	11.52 (1.070)	13.27 (1.232)			
	48" (1219)	1.72 (0.159)	4.23 (0.392)	6.73 (0.625)	9.24 (0.858)	11.43 (1.061)	13.93 (1.294)	16.44 (1.527)	18.94 (1.759)			
	60" (1524)	2.24 (0.208)	5.49 (0.510)	8.75 (0.812)	12.00 (1.114)	14.85 (1.379)	18.11 (1.682)	21.36 (1.984)	24.62 (2.287)			
	72" (1829)	2.75 (0.255)	6.76 (0.628)	10.72 (0.995)	14.77 (1.372)	18.27 (1.739)	22.28 (2.069)	26.28 (2.441)	30.29 (2.814)			
	84" (2134)	3.72 (0.303)	8.02 (0.745)	12.78 (1.187)	17.53 (1.628)	21.69 (2.015)	26.45 (2.457)	31.20 (2.898)	35.96 (3.340)			
	96" (2438)	3.78 (0.351)	9.29 (0.863)	14.79 (1.374)	20.30 (1.885)	25.12 (2.333)	30.62 (2.844)	36.13 (3.356)	41.63 (3.867)			



Cesco Products certifies that the Model X6HW shown herein is licensed to bear the AMCA seal. The ratings shown are based on tests and procedures performed in accordance with AMCA Publication 511 and comply with the requirements of the AMCA Certified Ratings Program. The AMCA Certified Ratings Seal applies to Water Penetration and Air Performance Ratings only.



IMPACT RESISTANT LOUVER Basic Protection Level D

This label does not sign AMCA airflow performan

Cesco Products certifies that the Model X6HW shown herein is approved to bear the AMCA Listing Label. The ratings shown are based on tests and procedures performed in accordance with AMCA Publications and comply with the requirements of the AMCA Listing Label Program.

AMCA.org for all certified or listed produ

The AMCA Listing Label applies to Wind Borne Debris Impact Resistant Louvers.



450 Riverside Dr • Wyalusing PA, 18853 Phone: 570-746-1888 • Fax: 570-746-9286 www.cescoproducts.com