ELM6DW Drainable Adjustable Warehouse Louver Extruded Aluminum



APPLICATION

The Architecturally pleasing Ruskin ELM6DW warehouse louver has a 6" deep frame with adjustable drainable 37 1/2 degree angled blades. The ELM6DW is specifically designed to provide high rates of ventilation air and boasts the industries best water penetration, perfect for warehouse applications. Factory mounted and commissioned electric or pneumatic actuators are available upon request.

STANDARD CONSTRUCTION

Frame	6" (152) deep, 6063T6 extruded aluminum with .081" (2.1) nominal wall thickness. Downspouts and caulking surfaces provided.					
Blades	6063T6 extruded aluminum with .081" (2.1) nominal wall thickness. Drainable blades are adjustable to 37 $1/2^{\circ}$ angle and blade spacing is approximately 6" (152) center to center.					
Screen	$5/8" \times .040$ (16 x 1) expanded, flattened aluminum bird screen in removable frame. Screen adds approximately $1/2"$ (13) to louver depth.					
Seals	Extruded Santoprene blade seals. Compressible aluminum jamb seals.					
Bearings	Stainless steel sleeve pressed into frame.					
Axles	1/2" (13) plated steel hex.					
Finish	Mill.					
Linkage	Concealed in frame.					
Actuator	Locking louver quadrant.					
Minimum Size	12"w x 12"h (305 x 305).					
Approximate Shipping Weight	3.5 lbs. / ft² (17.1 kg per m²).					
Maximum Factory Assembly Size	Shall be 60" x 96" (1524 x 2438) without seals. Louvers with standard jamb seals and/or optional blade seals shall be 48" x 96" (1219 x 2438). Standard construction includes jamb seals. Louvers larger than the maximum factory assembly size will					

FEATURES

> Published performance ratings based on testing in accordance with AMCA Publication 511.

require field assembly of smaller sections.

- Low torque operation and architecturally pleasing appearance with low leakage performance.
- > Drain gutter in the head frame and each blade; downspouts in jambs and mullions to drain water from louver for minimum water cascade from blade to blade.
- > Concealed blade linkage is protected from weather exposure and reduces required installation depth.
- Blade and jamb seals provide tight closure





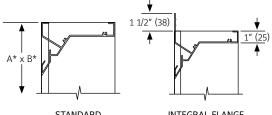
VARIATIONS

Ruskin model ELM6DW is available with the following variations at additional cost.

- Blade edge and jamb seals.
- Front or rear flange frame.
- Filter racks.
- Extended sill.
- Front and rear security bars.
- A variety of bird and insect screens that can be mounted on rear or front of louver.
- Factory mounted and commissioned electric and pneumatic actuators, chain pull devices and manual locking handles.
- Selection of finishes: Prime coat, 50% PVDF (modified fluoropolymer), Epoxy, Pearledize, 70% PVDF, Clear and Anodized finishes. (Some variation in anodize color consistency is possible).
- Factory mounted sleeves.

Consult Ruskin for other special requirements.

FRAME CONSTRUCTION



STANDARD

INTEGRAL FLANGE

Note

- Dimensions in inches, parenthesis () indicate millimeters.

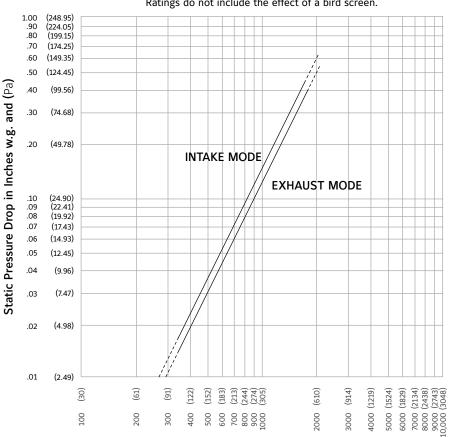
- Units furnished 1/4" (6) smaller than given opening dimensions.

ALL STATED SPECIFICATIONS ARE SUBJECT TO CHANGE WITHOUT NOTICE OR OBLIGATION

Free Area Guide shows free area in ft² and m² for various sizes of ELM6DW.

				menes and meters					
HEIGHT	12	18	24	30	36	42	48	54	60
	0.30	0.45	0.60	0.75	0.90	1.05	1.20	1.35	1.50
12	0.23	0.37	0.51	0.65	0.80	0.94	1.08	1.22	1.36
0.30	0.02	0.03	0.05	0.06	0.07	0.09	0.10	0.11	0.13
18	0.52	0.83	1.14	1.45	1.76	2.07	2.38	2.69	3.00
0.45	0.05	0.08	0.11	0.13	0.16	0.19	0.22	0.25	0.28
24	0.80	1.28	1.76	2.25	2.73	3.21	3.69	4.17	4.65
0.60	0.07	0.12	0.16	0.21	0.25	0.30	0.34	0.39	0.43
30	1.09	1.74	2.39	3.04	3.69	4.34	5.00	5.65	6.30
0.75	0.10	0.16	0.22	0.28	0.34	0.40	0.46	0.53	0.59
36	1.37	2.19	3.01	3.84	4.66	5.48	6.30	7.12	7.95
0.90	0.13	0.20	0.28	0.36	0.43	0.51	0.59	0.66	0.74
42	1.65	2.65	3.64	4.63	5.62	6.62	7.61	8.60	9.59
1.05	0.15	0.25	0.34	0.43	0.52	0.62	0.71	0.80	0.89
48	1.94	3.10	4.26	5.43	6.59	7.75	8.91	10.08	11.24
1.20	0.18	0.29	0.40	0.50	0.61	0.72	0.83	0.94	1.05
54	2.22	3.56	4.89	6.22	7.55	8.89	10.22	11.55	12.89
1.35	0.21	0.33	0.45	0.58	0.70	0.83	0.95	1.07	1.20
60	2.51	4.01	5.51	7.02	8.52	10.02	11.53	13.03	14.53
1.50	0.23	0.37	0.51	0.65	0.79	0.93	1.07	1.21	1.35
66	2.79	4.46	6.14	7.81	9.49	11.16	12.83	14.51	16.18
1.65	0.26	0.42	0.57	0.73	0.88	1.04	1.19	1.35	1.50
72	3.07	4.92	6.76	8.61	10.45	12.30	14.14	15.98	17.83
1.80	0.29	0.46	0.63	0.80	0.97	1.14	1.31	1.49	1.66
78	3.36	5.37	7.39	9.40	11.42	13.43	15.45	17.46	19.48
1.95	0.31	0.50	0.69	0.87	1.06	1.25	1.44	1.62	1.81
84	3.64	5.83	8.01	10.20	12.38	14.57	17.75	19.94	21.12
2.10	0.34	0.54	0.75	0.95	1.15	1.35	1.56	1.76	1.96
90	0.00	0.20	0.04	10.00	10.35	15.70	10.00	20.41	22.77
2.25	0.37	0.58	0.80	1.02	1.24	1.46	1.68	1.90	2.12
96	4.21	6.74	9.26	11.79	14.31	16.84	19.37	21.89	24.42
2.40	0.39	0.63	0.86	1.10	1.33	1.57	1.80	2.04	2.27
	12 0.30 18 0.45 24 0.60 30 0.75 36 0.90 42 1.05 48 1.20 54 1.35 60 1.50 54 1.35 60 1.50 72 1.80 78 1.95 84 2.10 90 2.25	Height 0.30 12 0.23 0.30 0.02 18 0.52 0.45 0.05 24 0.80 0.00 0.07 30 1.09 0.75 0.10 36 1.37 0.90 0.13 42 1.65 1.05 0.13 42 1.65 1.05 0.13 54 2.22 1.35 0.23 66 2.79 1.65 3.07 72 3.07 78 3.36 1.95 0.31 90 0.00 2.25 0.31	Height 0.30 0.45 12 0.23 0.37 0.30 0.02 0.03 18 0.05 0.83 0.45 0.05 0.83 0.45 0.07 0.12 24 0.80 1.28 0.60 0.07 0.12 30 1.09 1.74 0.75 0.13 0.20 30 1.09 1.74 0.75 0.13 0.20 30 1.37 2.19 0.90 0.13 0.20 1.05 0.15 0.25 1.05 0.15 0.25 1.05 0.21 3.06 1.50 0.23 4.01 1.50 0.23 4.46 1.65 0.26 0.42 1.80 0.29 0.46 1.95 0.31 0.50 1.95 0.34 5.83 1.95 0.37 0.50	Height 0.30 0.45 0.60 12 0.23 0.37 0.51 0.30 0.52 0.83 1.14 0.45 0.05 0.83 1.14 0.45 0.05 0.83 1.14 0.45 0.05 0.83 1.14 0.45 0.05 0.83 1.14 0.45 0.05 0.83 1.14 0.45 0.05 0.83 1.14 0.45 0.05 0.13 1.28 1.76 0.60 0.07 1.12 1.15 0.16 0.22 36 1.37 2.19 3.01 0.28 0.28 1.05 0.15 0.25 3.64 0.34 1.20 0.18 3.10 0.28 0.42 1.20 0.18 3.10 0.29 0.45 1.50 0.23 3.35 5.51 0.51 1.50 0.29 0.46 0.57 0.51 <tr< td=""><td>Height 0.30 0.45 0.60 0.75 12 0.23 0.37 0.51 0.65 0.06 18 0.52 0.83 1.14 1.45 0.45 0.00 0.12 0.11 0.13 24 0.80 1.28 1.76 2.25 0.60 0.07 0.12 0.16 0.21 30 1.09 1.74 2.39 3.04 0.75 0.10 0.16 0.22 0.28 36 1.37 2.19 3.01 3.84 0.90 0.13 0.20 0.28 0.43 1.05 0.25 3.64 4.63 0.43 1.05 0.15 0.25 0.40 0.50 1.42 1.65 2.65 3.64 4.63 1.20 0.13 3.10 4.26 0.40 1.42 0.23 0.33 0.45 0.50 1.50 0.23 0.37 0.51<td>Height 0.30 0.45 0.60 0.75 0.90 12 0.23 0.37 0.51 0.65 0.80 0.07 18 0.52 0.83 1.14 1.45 1.76 24 0.80 1.22 1.76 2.25 2.73 30 1.09 1.74 2.39 3.04 3.69 0.75 0.10 0.16 0.22 0.28 0.34 30 1.37 2.19 3.04 3.69 0.43 0.90 0.13 0.20 0.28 0.34 0.45 0.90 0.13 0.20 0.28 0.36 0.43 0.90 0.13 0.20 0.28 0.36 0.43 0.90 0.13 0.20 0.28 0.36 0.43 0.90 0.13 0.20 0.28 0.43 0.59 1.05 0.15 0.25 3.64 0.43 0.51 1.20 0.18 0.</td><td>Height 0.30 0.45 0.60 0.75 0.90 1.05 12 0.23 0.37 0.51 0.65 0.80 0.07 0.90 18 0.52 0.83 1.14 1.45 1.76 2.07 24 0.80 1.28 1.76 2.25 2.73 3.21 0.60 0.07 0.12 0.16 0.21 0.28 0.34 3.69 4.34 0.60 0.07 0.12 0.16 0.22 0.28 0.34 0.43 0.75 0.10 0.16 0.22 0.28 0.34 0.43 0.40 0.90 0.13 2.09 0.40 0.33 0.52 6.62 0.90 0.13 2.05 3.64 4.63 0.52 0.62 1.05 0.15 0.25 3.64 4.63 0.52 0.62 1.05 0.15 0.25 0.45 0.55 0.79 0.75 1.20</td><td>Height 0.30 0.45 0.60 0.75 0.90 1.05 1.20 12 0.23 0.37 0.51 0.65 0.80 0.94 1.08 0.30 0.02 0.03 0.05 0.06 0.07 0.09 1.05 18 0.45 0.52 0.83 1.14 1.45 1.76 2.07 2.38 0.45 0.05 0.12 0.16 0.21 2.25 3.30 3.69 3.69 0.60 0.07 0.12 0.16 0.22 2.73 3.21 3.69 0.75 0.10 0.16 0.22 0.28 0.34 0.40 0.45 0.75 0.10 0.16 0.22 0.28 0.34 0.45 0.40 0.45 0.75 0.10 0.16 0.22 0.28 0.34 0.45 0.45 0.45 0.45 0.45 0.45 0.45 0.45 0.45 0.45 0.45 0.45 0.5</td><td>Height 0.30 0.45 0.60 0.75 0.90 1.05 1.20 1.35 12 0.23 0.37 0.51 0.65 0.80 0.94 1.08 1.22 0.30 0.02 0.03 0.05 0.06 0.07 0.09 0.10 0.11 18 0.52 0.83 1.14 1.45 1.76 2.07 2.38 2.69 0.45 0.007 0.12 0.16 0.21 0.25 0.30 0.34 0.39 0.22 0.25 24 0.80 1.28 1.76 2.25 2.73 3.21 3.69 4.17 0.60 0.77 0.12 0.16 0.21 0.25 0.34 0.49 0.40 0.46 0.53 0.75 0.10 0.16 0.22 0.28 0.36 0.43 0.50 0.46 0.53 0.75 0.13 0.25 0.34 0.43 0.51 0.62 0.71 8.60</td></td></tr<>	Height 0.30 0.45 0.60 0.75 12 0.23 0.37 0.51 0.65 0.06 18 0.52 0.83 1.14 1.45 0.45 0.00 0.12 0.11 0.13 24 0.80 1.28 1.76 2.25 0.60 0.07 0.12 0.16 0.21 30 1.09 1.74 2.39 3.04 0.75 0.10 0.16 0.22 0.28 36 1.37 2.19 3.01 3.84 0.90 0.13 0.20 0.28 0.43 1.05 0.25 3.64 4.63 0.43 1.05 0.15 0.25 0.40 0.50 1.42 1.65 2.65 3.64 4.63 1.20 0.13 3.10 4.26 0.40 1.42 0.23 0.33 0.45 0.50 1.50 0.23 0.37 0.51 <td>Height 0.30 0.45 0.60 0.75 0.90 12 0.23 0.37 0.51 0.65 0.80 0.07 18 0.52 0.83 1.14 1.45 1.76 24 0.80 1.22 1.76 2.25 2.73 30 1.09 1.74 2.39 3.04 3.69 0.75 0.10 0.16 0.22 0.28 0.34 30 1.37 2.19 3.04 3.69 0.43 0.90 0.13 0.20 0.28 0.34 0.45 0.90 0.13 0.20 0.28 0.36 0.43 0.90 0.13 0.20 0.28 0.36 0.43 0.90 0.13 0.20 0.28 0.36 0.43 0.90 0.13 0.20 0.28 0.43 0.59 1.05 0.15 0.25 3.64 0.43 0.51 1.20 0.18 0.</td> <td>Height 0.30 0.45 0.60 0.75 0.90 1.05 12 0.23 0.37 0.51 0.65 0.80 0.07 0.90 18 0.52 0.83 1.14 1.45 1.76 2.07 24 0.80 1.28 1.76 2.25 2.73 3.21 0.60 0.07 0.12 0.16 0.21 0.28 0.34 3.69 4.34 0.60 0.07 0.12 0.16 0.22 0.28 0.34 0.43 0.75 0.10 0.16 0.22 0.28 0.34 0.43 0.40 0.90 0.13 2.09 0.40 0.33 0.52 6.62 0.90 0.13 2.05 3.64 4.63 0.52 0.62 1.05 0.15 0.25 3.64 4.63 0.52 0.62 1.05 0.15 0.25 0.45 0.55 0.79 0.75 1.20</td> <td>Height 0.30 0.45 0.60 0.75 0.90 1.05 1.20 12 0.23 0.37 0.51 0.65 0.80 0.94 1.08 0.30 0.02 0.03 0.05 0.06 0.07 0.09 1.05 18 0.45 0.52 0.83 1.14 1.45 1.76 2.07 2.38 0.45 0.05 0.12 0.16 0.21 2.25 3.30 3.69 3.69 0.60 0.07 0.12 0.16 0.22 2.73 3.21 3.69 0.75 0.10 0.16 0.22 0.28 0.34 0.40 0.45 0.75 0.10 0.16 0.22 0.28 0.34 0.45 0.40 0.45 0.75 0.10 0.16 0.22 0.28 0.34 0.45 0.45 0.45 0.45 0.45 0.45 0.45 0.45 0.45 0.45 0.45 0.45 0.5</td> <td>Height 0.30 0.45 0.60 0.75 0.90 1.05 1.20 1.35 12 0.23 0.37 0.51 0.65 0.80 0.94 1.08 1.22 0.30 0.02 0.03 0.05 0.06 0.07 0.09 0.10 0.11 18 0.52 0.83 1.14 1.45 1.76 2.07 2.38 2.69 0.45 0.007 0.12 0.16 0.21 0.25 0.30 0.34 0.39 0.22 0.25 24 0.80 1.28 1.76 2.25 2.73 3.21 3.69 4.17 0.60 0.77 0.12 0.16 0.21 0.25 0.34 0.49 0.40 0.46 0.53 0.75 0.10 0.16 0.22 0.28 0.36 0.43 0.50 0.46 0.53 0.75 0.13 0.25 0.34 0.43 0.51 0.62 0.71 8.60</td>	Height 0.30 0.45 0.60 0.75 0.90 12 0.23 0.37 0.51 0.65 0.80 0.07 18 0.52 0.83 1.14 1.45 1.76 24 0.80 1.22 1.76 2.25 2.73 30 1.09 1.74 2.39 3.04 3.69 0.75 0.10 0.16 0.22 0.28 0.34 30 1.37 2.19 3.04 3.69 0.43 0.90 0.13 0.20 0.28 0.34 0.45 0.90 0.13 0.20 0.28 0.36 0.43 0.90 0.13 0.20 0.28 0.36 0.43 0.90 0.13 0.20 0.28 0.36 0.43 0.90 0.13 0.20 0.28 0.43 0.59 1.05 0.15 0.25 3.64 0.43 0.51 1.20 0.18 0.	Height 0.30 0.45 0.60 0.75 0.90 1.05 12 0.23 0.37 0.51 0.65 0.80 0.07 0.90 18 0.52 0.83 1.14 1.45 1.76 2.07 24 0.80 1.28 1.76 2.25 2.73 3.21 0.60 0.07 0.12 0.16 0.21 0.28 0.34 3.69 4.34 0.60 0.07 0.12 0.16 0.22 0.28 0.34 0.43 0.75 0.10 0.16 0.22 0.28 0.34 0.43 0.40 0.90 0.13 2.09 0.40 0.33 0.52 6.62 0.90 0.13 2.05 3.64 4.63 0.52 0.62 1.05 0.15 0.25 3.64 4.63 0.52 0.62 1.05 0.15 0.25 0.45 0.55 0.79 0.75 1.20	Height 0.30 0.45 0.60 0.75 0.90 1.05 1.20 12 0.23 0.37 0.51 0.65 0.80 0.94 1.08 0.30 0.02 0.03 0.05 0.06 0.07 0.09 1.05 18 0.45 0.52 0.83 1.14 1.45 1.76 2.07 2.38 0.45 0.05 0.12 0.16 0.21 2.25 3.30 3.69 3.69 0.60 0.07 0.12 0.16 0.22 2.73 3.21 3.69 0.75 0.10 0.16 0.22 0.28 0.34 0.40 0.45 0.75 0.10 0.16 0.22 0.28 0.34 0.45 0.40 0.45 0.75 0.10 0.16 0.22 0.28 0.34 0.45 0.45 0.45 0.45 0.45 0.45 0.45 0.45 0.45 0.45 0.45 0.45 0.5	Height 0.30 0.45 0.60 0.75 0.90 1.05 1.20 1.35 12 0.23 0.37 0.51 0.65 0.80 0.94 1.08 1.22 0.30 0.02 0.03 0.05 0.06 0.07 0.09 0.10 0.11 18 0.52 0.83 1.14 1.45 1.76 2.07 2.38 2.69 0.45 0.007 0.12 0.16 0.21 0.25 0.30 0.34 0.39 0.22 0.25 24 0.80 1.28 1.76 2.25 2.73 3.21 3.69 4.17 0.60 0.77 0.12 0.16 0.21 0.25 0.34 0.49 0.40 0.46 0.53 0.75 0.10 0.16 0.22 0.28 0.36 0.43 0.50 0.46 0.53 0.75 0.13 0.25 0.34 0.43 0.51 0.62 0.71 8.60

Width – Inches and Meters

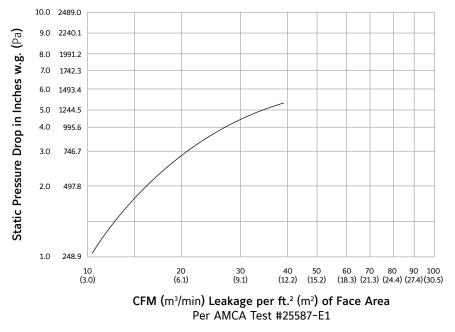


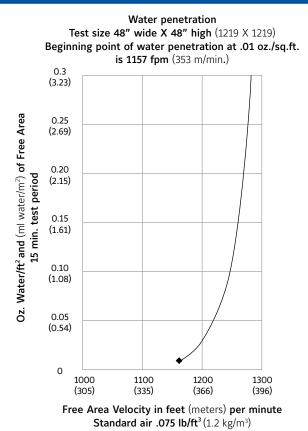
Test size 48" x 48" (1219 x 1219) Ratings do not include the effect of a bird screen.

Air Velocity in feet and (meters) per minute through Free Area (Data corrected to standard air density and AMCA figure or figures tested to 5.5)

AIR LEAKAGE WITH BLADES CLOSED

Leakage at 1" w.g. (248.9) static pressure drop is 10.8 CFM per ft.² and (m²). Louver tested for air leakage with jamb seals ad optional blade seals.





AMCA Standard 500 provides a reasonable basis for testing and rating louvers. Testing to AMCA 500 is performed under a certain set of laboratory conditions. This does not guarantee that other conditions will not occur in the actual environment where louvers must operate.

The louver system should be designed with a reasonable safety factor for louver performance. To ensure protection from water carry-over, design with a performance level somewhat below maximum desired pressure drop and .01 oz./sq. ft. of water penetration.



Ruskin® Company certifies that the ELM6DW Louvers shown herein are licensed to bear the AMCA Seal. The ratings shown are based on tests and procedures performed in accordance with AMCA Publication 511 and comply with the requirements of the AMCA Certified Ratings Program. The AMCA Certified Ratings Seal applies to air performance and water penetration ratings only.

SUGGESTED SPECIFICATIONS

Furnish and install at locations shown on plans or as described in schedules. Adjustable louvers to incorporate drainable adjustable blades in a single 6" (152) deep frame. Adjustable louvers shall be manufactured in an ISO-9001 certified factory.

Louver sizes too large for shipping shall be built up by the contractor from factory assembled louver sections to provide overall sizes required. Louver design shall incorporate structural supports required to withstand a wind load of 30 lbs. per sq. ft. (1.44kPa). Adjustable louvers shall be furnished with bird and or insect screens, quadrant arm, electric, pneumatic or manual actuators, supports and finishes as specified and as required for a complete installation.

Louvers shall be Ruskin Model ELM6DW extruded 6063T6 aluminum alloy construction as follows:

Material

Frame: .081 (2.1) wall thickness, caulking surfaces provided.

Blades: .081 (2.1) thick drainable blades are adjustable to 37 1/2 degree angle with 6" (152) center to center blade spacing. Blades overlapping frames is unacceptable.

Bearings: Stainless steel sleeve bearings pressed into frame.

Axle: 1/2" (13) diameter hexagonal positively locked into the louver blade.

Linkage: Concealed out of airstream, within the louver frame to reduce pressure drop and noise.

Jamb Seals: Stainless steel compression type to prevent leakage between blade end and damper frame.

Screen: 5/8" x .040 (16 x 1) expanded flattened aluminum bird screen in removable frame.

Finish: Select finish specification from Ruskin Finishes Brochure.

Published louver performance data bearing the AMCA Certified Ratings Seal for Air Performance must be submitted for approval prior to fabrication and must demonstrate pressure drop and water penetration equal to or less than the Ruskin model specified. Moveable Warehouse louver shall be in all respects equivalent to the Ruskin model ELM6DW.

1 LINKS TO IMPORTANT DOCUMENTS

Document Title

Paint Finishes and Color Guide

Limited Warranty Document



3900 Doctor Greaves Road Grandview, MO 64030 Website: www.ruskin.com Phone: (816) 761-7476