

3900 Dr. Greaves Rd.

Kansas City, MO 64030

(816) 761-7476

FAX (816) 765-8955

ELF6375X and ELF6375XH STATIONARY LOUVERS **EXTRUDED ALUMINUM**

STANDARD CONSTRUCTION

FRAME

6" (152) deep, 6063T6 extruded aluminum. ELF6375X - .081" (2.1) nominal wall thickness. ELF6375XH - .125" (3.2) nominal wall thickness. Downspouts and caulking surfaces provided.

BLADES

6063T6 aluminum. ELF6375X extruded .094" (2.4) nominal wall thickness ELF6375XH -.125" (3.2) nominal wall thickness. Blades are positioned at 371/2° angle and spaced approxi-mately 529/32" (150) center to center.

SCREEN

3/4" x .051" (19 x 1.3) expanded, flattened aluminum bird screen in removable frame. Screen adds approximately 1/2" (13) to louver depth. FINISH

Mill.

MINIMUM SIZE

12"w x 12"h (305 x 305).

APPROXIMATE SHIPPING WEIGHT ELF6375X - 4 lbs./ft.² (19.5 kg/m²) ELF6375XH - 6 lbs./ft.2 (29.3 kg/m2)

MAXIMUM FACTORY ASSEMBLY SIZE

Shall be 75 sq. ft. (7m²) per section, not to exceed 120"w x 90"h (3048 x 2286) or 90"w x 120"h (2286 x 3048).

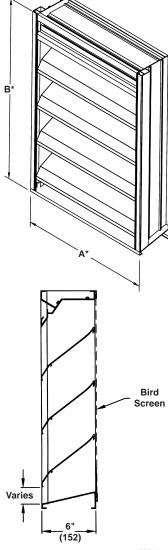
Louvers larger than the maximum factory assembly size will require field assembly of smaller sections.

SUPPORTS

Louvers may be provided with rear mounted blade supports that increase overall louver depth depending on louver size, assembly configuration or windload.

Consult Ruskin for additional information.

Dimensions in inches, parenthesis () indicate millimeters.



FEATURES

•

- 55% Free Area.
- · Published performance ratings based on testing in accordance with AMCA Publication 511
- High performance frame system with drainable head collects and removes water to provide excellent water penetration performance.
- · Architecturally styled, hidden mullions allowing continuous line appearance up to 120" (3048).
- · Aluminum construction for low maintenance and high resistance to corrosion.
- · All welded construction.

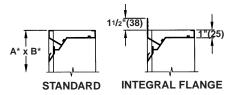
VARIATIONS

Variations to the basic design of these louvers are available at additional cost. They include:

- · Extended sill.
- · Hinged frame.
- · Front or rear security bars.
- · Filter racks.
- · Blank of panels.
- · Integral flange frame.
- · Universal sleeve.
- · Installation angles.
- · A variety of bird and insect screens.
- · Optional finishes available at additional cost: prime coat, 50% PVDF (modified fluoropolymer), epoxy, Pearledize, 70% PVDF, clear and color anodize. (Some variation in anodize color consistency is possible.)

Consult Ruskin for other special requirements.

FRAME CONSTRUCTION



*Units furnished 1/4" (6) smaller than given opening dimensions.

•

SUGGESTED SPECIFICATION

Furnish and install louvers as hereinafter specified where shown on plans or as described in schedules. Louvers shall be stationary type with downspouts in jambs and mullions. Louvers shall have a minimum of 55% free area based on a 48" wide x 48" high (1219 x 1219) size. Stationary blades shall be contained within a 6" (152) frame. Louver components (heads, jambs, sills, blades, and mullions) shall be factory assembled by the louver manufacturer. Louver sizes too large for shipping shall be built up by the contractor from factory assembled louver sections to provide overall sizes required. Louver design shall limit span between visible mullions to 10 feet (3) and shall incorporate structural supports required to withstand a windload of 30 psf (1.44 kPa) - equivalent of a 110 mph (177 kph) wind - specifier may substitute any loading required).

PERFORMANCE DATA

AMCA Standard 500 provides a reasonable basis for testing and rating louvers. Testing to AMCA 500 is performed under a certain set of laboratory conditions. This does not guarantee that other conditions will not occur in the actual environment where louvers must operate.

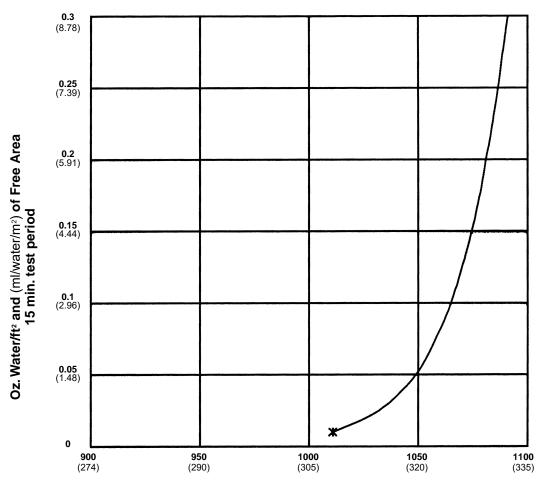
Louvers shall be Ruskin Model ELF6375X or ELF6375XH extruded 6063T6 aluminum alloy construction as follows:

- Frame: 6" (152) deep. ELF6375X .081" (2.1) wall thickness. ELF6375XH - .125" (3.2) wall thickness.
- Blades: ELF6375X .094" (2.4) wall thickness. ELF6375XH -.125" (3.2) wall thickness. Blades positioned at 371/2°angle and spaced approximately 5^{29/32}" (150) center to center.
- Screen: ³/4" x .051" (19 x 1.3) expanded, flattened aluminum in removable frame.
- Finish: Select finish specification from Ruskin Finishes Brochure.

Published louver performance data bearing the AMCA Certified Ratings Seal for Air Performance & Water Penetration must be submitted for approval prior to fabrication and must demonstrate pressure drop and water penetration equal to or less than the Ruskin model specified.

The louver system should be designed with a reasonable safety factor for louver performance. To ensure protection from water carry-over, design with a performance level somewhat below maximum desired pressure drop and .01 oz./sq. ft. of water penetration.

WATER PENETRATION Test size 48" wide x 48" high (1219 x 1219) Beginning point of water penetration at .01 oz./sq. ft. is 1010 fpm (308 m/min).



Free Area Velocity in feet and (meters) per minute Standard air .075 lb/ft³

FREE AREA GUIDE

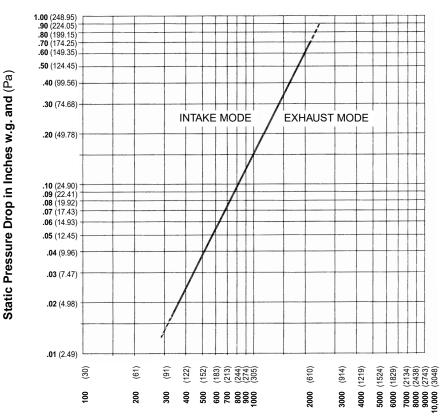
Free Area Guide shows free area in ft² and m² for various sizes of ELF6375X and ELF6375XH.

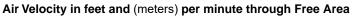
Height – Inches and Meters

Width – Inches and Meters																			
	12	18	24	30	36	42	48	54	60	66	72	78	84	90	96	102	108	114	120
	0.30	0.45	0.60	0.75	0.90	1.05	1.20	1.35	1.50	1.65	1.80	1.95	2.10	2.25	2.40	2.55	2.70	2.85	3.00
12	0.29	0.46	0.64	0.81	0.98	1.16	1.33	1.50	1.68	1.85	2.02	2.20	2.37	2.54	2.72	2.89	3.06	3.24	3.41
0.30	0.03	0.04	0.06	0.08	0.09	0.11	0.12	0.14	0.16	0.17	0.19	0.20	0.22	0.24	0.25	0.27	0.28	0.30	0.32
18	0.56	0.90	1.24	1.57	1.91	2.25	2.58	2.92	3.26	3.59	3.93	4.27	4.60	4.94	5.28	5.61	5.95	6.29	6.63
0.45	0.05	0.08	0.11	0.15	0.18	0.21	0.24	0.27	0.30	0.33	0.37	0.40	0.43	0.46	0.49	0.52	0.55	0.58	0.62
24	0.83	1.33	1.83	2.34	2.84	3.34	3.84	4.34	4.84	5.34	5.84	6.34	6.84	7.34	7.84	8.34	8.84	9.34	9.84
0.60	0.08	0.12	0.17	0.22	0.26	0.31	0.36	0.40	0.45	0.50	0.54	0.59	0.64	0.68	0.73	0.78	0.82	0.87	0.92
30	1.11	1.77	2.43	3.10	3.76	4.43	5.09	5.75	6.42	7.08	7.75	8.41	9.07	9.74	10.40	11.07	11.73	12.39	13.06
0.75	0.10	0.16	0.23	0.29	0.35	0.41	0.47	0.54	0.60	0.66	0.72	0.78	0.84	0.91	0.97	1.03	1.09	1.15	1.21
36	1.38	2.21	3.03	3.86	4.69	5.52	6.34	7.17	8.00	8.83	9.65	10.48	11.31	12.14	12.96	13.79	14.62	15.45	16.27
0.90	0.13	0.21	0.28	0.36	0.44	0.51	0.59	0.67	0.74	0.82	0.90	0.97	1.05	1.13	1.21	1.28	1.36	1.44	1.51
42	1.65	2.64	3.63	4.62	5.62	6.61	7.60	8.59	9.58	10.57	11.56	12.55	13.54	14.54	15.53	16.52	17.51	18.50	19.49
1.05	0.15	0.25	0.34	0.43	0.52	0.61	0.71	0.80	0.89	0.98	1.08	1.17	1.26	1.35	1.44	1.54	1.63	1.72	1.81
48	1.92	3.08	4.23	5.39	6.54	7.70	8.85	10.01	11.16	12.32	13.47	14.62	15.78	16.93	18.09	19.24	20.40	21.55	22.71
1.20	0.18	0.29	0.39	0.50	0.61	0.72	0.82	0.93	1.04	1.15	1.25	1.36	1.47	1.57	1.68	1.79	1.90	2.00	2.11
54	2.20	3.52	4.83	6.15	7.47	8.79	10.11	11.42	12.74	14.06	15.38	16.70	18.01	19.33	20.65	21.97	23.29	24.61	25.92
1.35	0.20	0.33	0.45	0.57	0.69	0.82	0.94	1.06	1.19	1.31	1.43	1.55	1.68	1.80	1.92	2.04	2.17	2.29	2.41
60	2.47	3.95	5.43	6.91	8.40	9.88	11.36	12.84	14.32	15.80	17.29	18.77	20.25	21.73	23.21	24.69	26.18	27.66	29.14
1.50	0.23	0.37	0.51	0.64	0.78	0.92	1.06	1.19	1.33	1.47	1.61	1.75	1.88	2.02	2.16	2.30	2.43	2.57	2.71
66	2.74	4.39	6.03	7.68	9.32	10.97	12.61	14.26	15.90	17.55	19.19	20.84	22.48	24.13	25.78	27.42	29.07	30.71	32.36
1.65	0.26	0.41	0.56	0.71	0.87	1.02	1.17	1.33	1.48	1.63	1.79	1.94	2.09	2.24	2.40	2.55	2.70	2.86	3.01
72	3.01	4.82	6.63	8.44	10.25	12.06	13.87	15.68	17.48	19.29	21.10	22.91	24.72	26.53	28.34	30.15	31.95	33.76	35.57
1.80	0.28	0.45	0.62	0.79	0.95	1.12	1.29	1.46	1.63	1.79	1.96	2.13	2.30	2.47	2.64	2.80	2.97	3.14	3.31
78	3.29	5.26	7.23	9.20	11.18	13.15	15.12	17.09	19.07	21.04	23.01	24.98	26.95	28.93	30.90	32.87	34.84	36.82	38.79
1.95	0.31	0.49	0.67	0.86	1.04	1.22	1.41	1.59	1.77	1.96	2.14	2.32	2.51	2.69	2.87	3.06	3.24	3.42	3.61
84	3.56	5.70	7.83	9.97	12.10	14.24	16.37	18.51	20.65	22.78	24.92	27.05	29.19	31.33	33.46	35.60	37.73	39.87	42.00
2.10	0.33	0.53	0.73	0.93	1.13	1.32	1.52	1.72	1.92	2.12	2.32	2.52	2.71	2.91	3.11	3.31	3.51	3.71	3.91
90	3.83	6.13	8.43	10.73	13.03	15.33	17.63	19.93	22.23	24.53	26.83	29.13	31.42	33.72	36.02	38.32	40.62	42.92	45.22
2.25	0.36	0.57	0.78	1.00	1.21	1.43	1.64	1.85	2.07	2.28	2.49	2.71	2.92	3.14	3.35	3.56	3.78	3.99	4.21
96	4.10	6.57	9.03	11.49	13.96	16.42	18.88	21.35	23.81	26.27	28.73	31.20	33.66	36.12					
2.40	0.38	0.61	0.84	1.07	1.30	1.53	1.76	1.99	2.21	2.44	2.67	2.90	3.13	3.36					
102	4.38	7.00	9.63	12.26	14.88	17.51	20.14	22.76	25.39	28.02	30.64	33.27	35.90	38.52					
2.55	0.41	0.65	0.90	1.14	1.38	1.63	1.87	2.12	2.36	2.61	2.85	3.09	3.34	3.58					
108	4.65	7.44	10.23	13.02	15.81	18.60	21.39	24.18	26.97	29.76	32.55	35.34	38.13	40.92					
2.70	0.43	0.69	0.95	1.21	1.47	1.73	1.99	2.25	2.51	2.77	3.03	3.29	3.55	3.81					
114	4.92	7.88	10.83	13.78	16.74	19.69	22.64	25.60	28.55	31.50	34.46	37.41	40.37	43.32					
2.85	0.46	0.73	1.01	1.28	1.56	1.83	2.11	2.38	2.66	2.93	3.20	3.48	3.75	4.03					
120	5.20	8.31	11.43	14.55	17.66	20.78	23.90	27.01	30.13	33.25	36.37	39.48	42.60	45.72					
3.00	0.48	0.77	1.06	1.35	1.64	1.93	2.22	2.51	2.80	3.09	3.38	3.67	3.96	4.25					

PRESSURE DROP

Ratings do not include the effect of a bird screen.







3900 Dr. Greaves Rd. Kansas City, MO 64030 (816) 761-7476 FAX (816) 765-8955 www.ruskin.com



Ruskin Manufacturing Company certifies that the ELF6375X and ELF6375XH Louvers shown herein are licensed to bear the AMCA Seal. The ratings shown are based on tests and procedures performed in accordance with AMCA Publication 511 and comply with the requirements of the AMCA Certified Ratings Program. The AMCA Certified Ratings Seal applies to air performance ratings and water penetration ratings only.